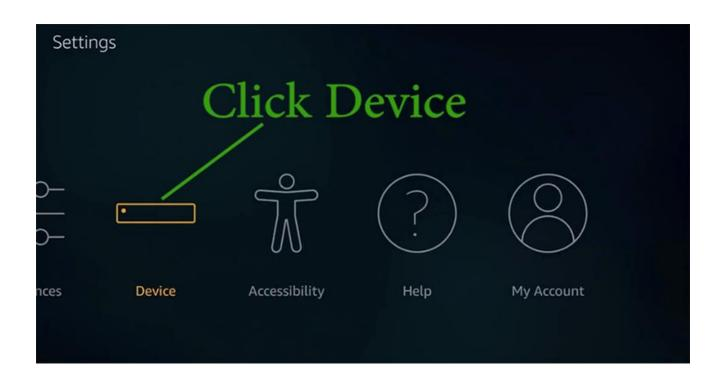
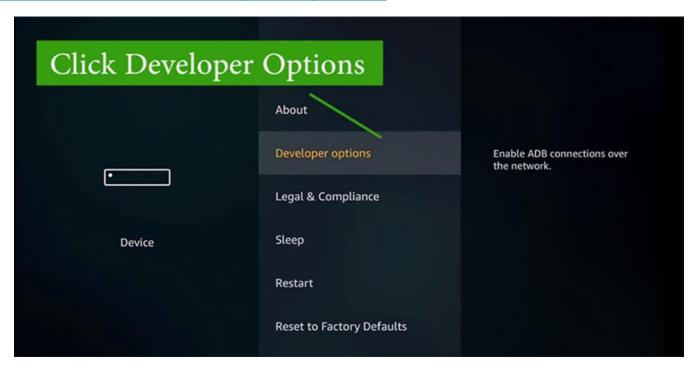
## **How to install Trustream app on Firestick**

- Step 1: Enable ADB Debugging and Apps from Unknown Sources
  - In order to enable above mention options go to settings and Click Device as show below

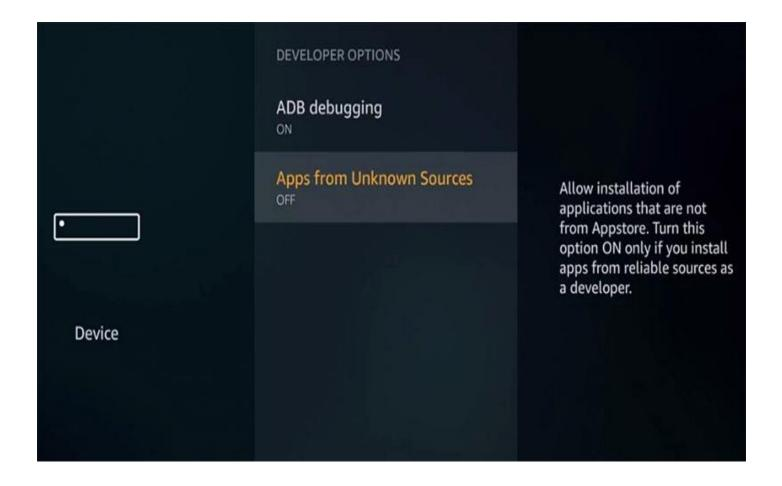


### **Then Click on Developer Options**



#### Find "ADB Debugging" and "Apps From Unknown Sources".

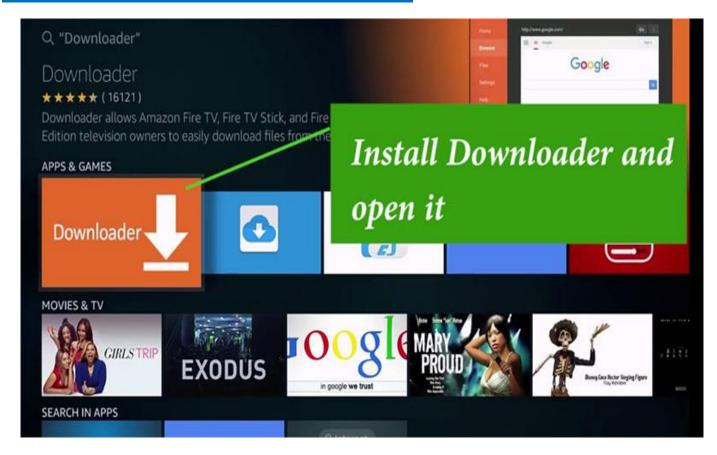
If those are "Off" enable them by clicking on those options.



# STEPS TO INSTALL TRUSTREAM ON FIRESTICK USING DOWNLOADER APP

- Search "Downloder" app from Amazon Appstore and install it. using that app we can download latest version of Filelinked apk.
  - o **Step 1:** On your Firestick home screen, click on the Search icon.
  - o **Step 2:** Type in as Downloader by using the on-screen keyboard.
  - Step 3: Select Downloader from the list of suggestions. Now Click on the Get button to download Downloader app on Firestick.
  - Step 4: Tap on the Open button and click on the Allow button to let the Downloader app access your Firestick.

## **Install Downloader and open it**



- o **Step 1:** On your Firestick home screen, click on the Search icon.
- Step 2: Type in as Downloader by using the on-screen keyboard.
- Step 3: Select Downloader from the list of suggestions. Now Click on the Get button to download Downloader app on Firestick.
- Step 4: Tap on the Open button and click on the Allow button to let the Downloader app access your Firestick.

Home	Downloader   by		
Browser	Enter the URL of the website you want to load or the file you want to download:		
Files	http://		
Favorites	Go		
Settings	Please consider supporting this app via these in-app purchase donation buttons: (You'll be given the option to use currency or Amazon Coins)		
Help	\$1	\$5	\$10
	\$20	\$50	\$100

- **Step 5:** Click the Browse tab of Downloader to make a tap on **OK** button when the JavaScript Disabled pop-up appears.
- **Step 6:** Tap on the Home tab of the Downloader to enter the URL on the path field as <a href="https://bit.ly/truStream">https://bit.ly/truStream</a> and click the **GO** button.
- **Step 7:** When the Downloader app connects with the Trustream server, just click on the **Download** button.
- **Step 8:** Now click on the **Install** button to accept the list of permissions Trustream asks for.
- Step 9: Click the Open button to launch the Trustream on the Fire TV.
- **Step 10:** Provide your login credentials or create an account to sign up with Trustream and use it on your Firestick.